









Smart Tools for School

































LOW COST INTERNET

Connect2Compete (C2C) is EveryoneOn's flagship program for K-12 students and provides affordable Internet to students and their families.

- Cox Communications was the first Internet Service Provider to work with Connect2Compete and the FCC to conduct a pilot test of the program in our San Diego market in spring of 2012.
- Since 2012, more than a quarter million individuals have enrolled in the C2C program.
- Cox continues to invest in C2C, including the expansion of eligibility criteria, faster speeds and other program elements and in 2017 we launched the Cox Digital Academy.



Connect2Compete

 Eligible families can receive Cox High Speed Internet service at home for only \$9.95 a month

In addition to the price discount, there are:

- No annual contracts
- No activation fees
- No equipment rental fees
- Free in-home WiFi (with free installation)
- Free access to hundreds of thousands of WiFi hotspots strategically located in markets across the country through Cox WiFi and Cable WiFi.



Eligibility requirements:

- At least one student grades K-12 lives in the household.
- Your household participates in one or more of these government subsidy programs: free or reduced lunch through the National School Lunch Program (NSLP), SNAP, TANF, or Public Housing.
- Have not subscribed to Cox Internet service in the last 90 days.
- No outstanding Cox bills or unreturned equipment.

The Cox Digital Academy delivers more connect 2 | COX

- The online Digital Academy offers tips and tutorials in the following:
 - Internet Safety training
 - Computer usage tutorial
 - Safe browsing and online security
 - Internet Basics, web navigation and social media use
 - Job searches and online applications

Home Low Cost Internet Cox® Digital Resources About Home Low Cost Internet Academy Academy

Online Safety





Computer & Internet Basics









Help spread the word:

- There are a number of ways to help eligible families learn about the C2C program and the NEW Cox Digital Academy
- Cox can help by providing promotional materials including flyers, postcards and templates for articles.

- Distribute flyers to families
- Send letter to families from the school principal
- Feature articles in school newsletter
- Host informational meetings and enrollment events
- Encourage students to let their parents know about C2C
- Leverage existing school events to inform eligible families
- Talk to PTAs, teachers and counselors about C2C

How to Apply for Connect2Compete



Step 1

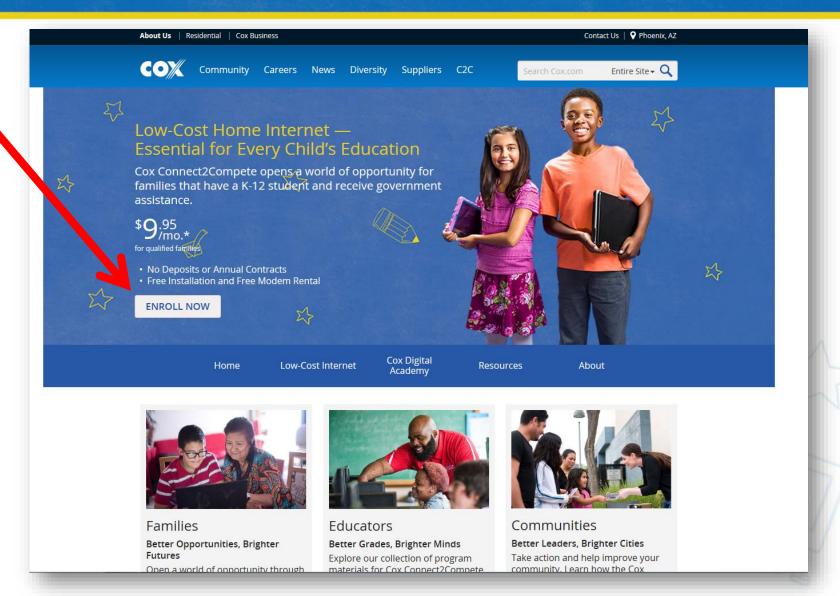
•Complete C2C application via www.cox.com/c2c or phone 1-855-222-3252

Step 2

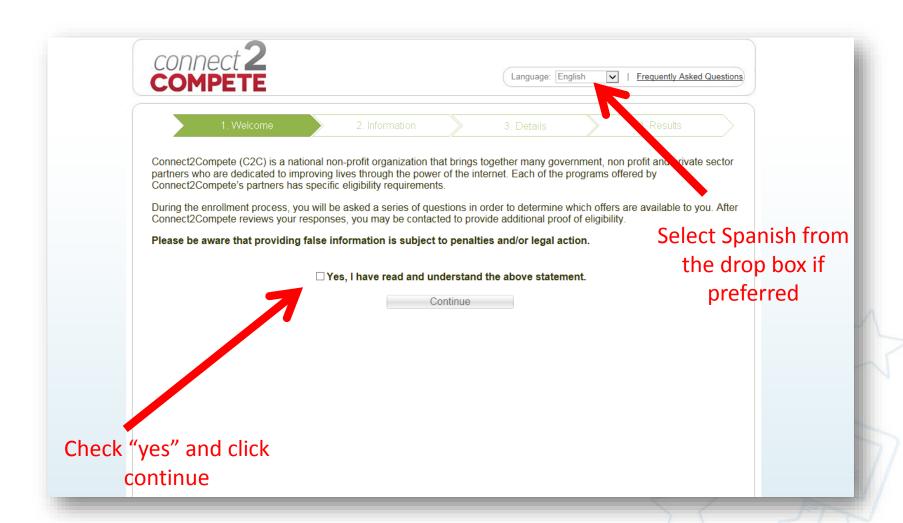
•Upon approval, call Cox to setup Internet order and get installation appointment (This information is given to families after they've been approved)



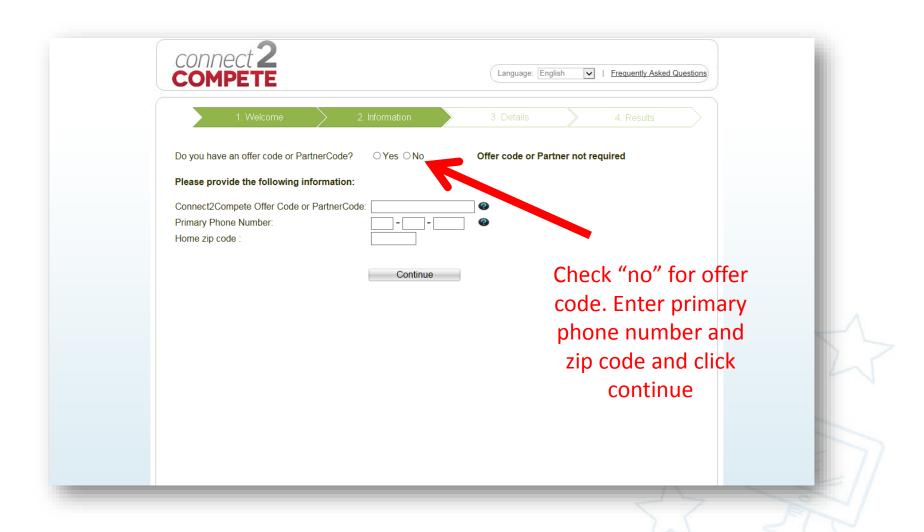




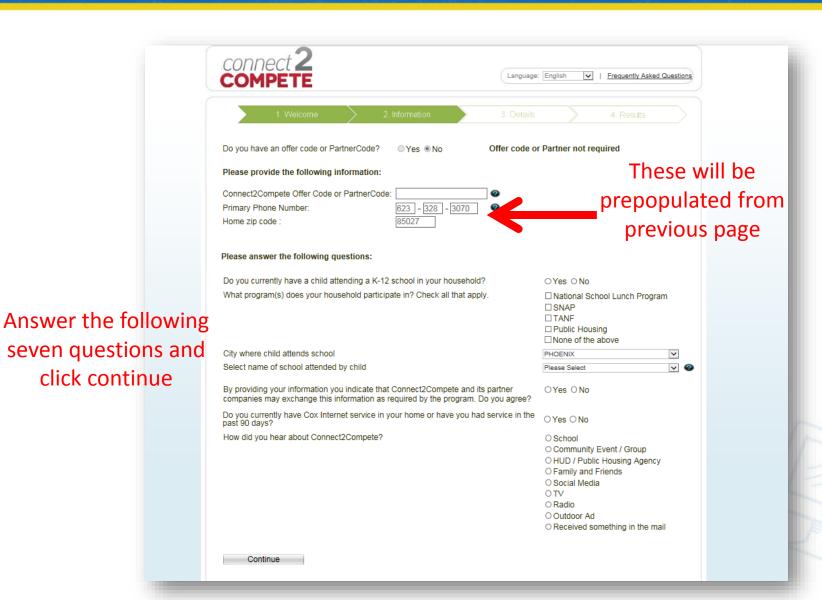










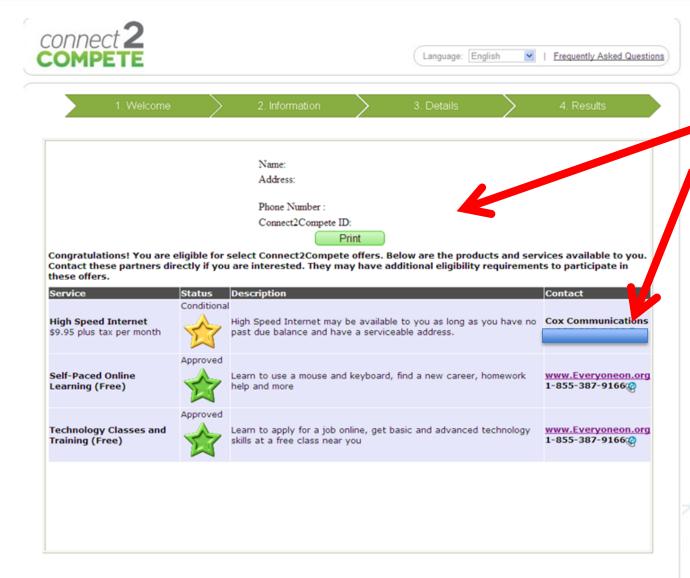




COMPETE				Language: English		
	1. Welcome	> 2. Information	> 3	3. Details	4. Results	
Please pro	vide your name, address	s, and other information:				
- Your nam	ne is required:				Enter name ar	ıd h
Title Mr.	First Name	* Middle Initial	Last Name		address. Cell	ph
- Your hom	ne address is required:				and email add	•
Street Add	ress		Apartment		not required	. Tł
City Name			State	AZ	click conti	
Zip Code	85027					
- Other opt	tional information:					
Cell Phone	Number					
Email Add	ress					
Co	ntinue					

Connect2Compete Online Application – RESULT 1





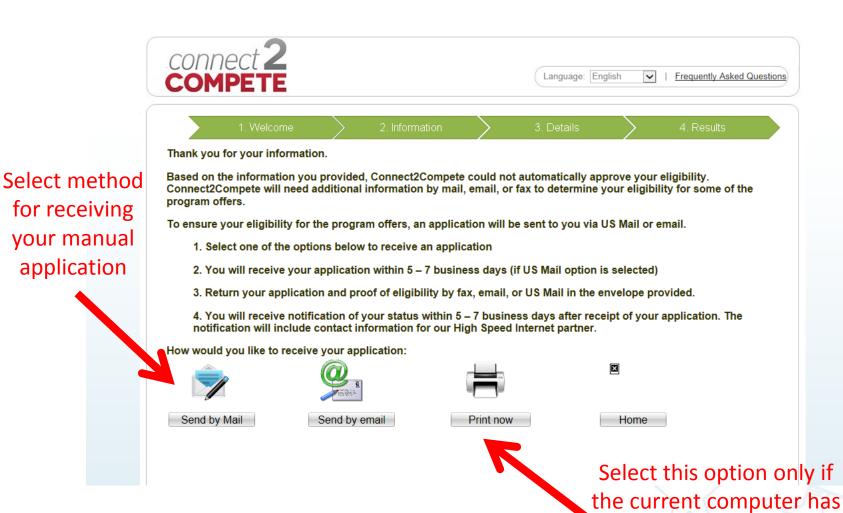
Write down C2C ID and call Cox to order Internet (it is not necessary to print this screen)



Connect2Compete Online Application – RESULT 2

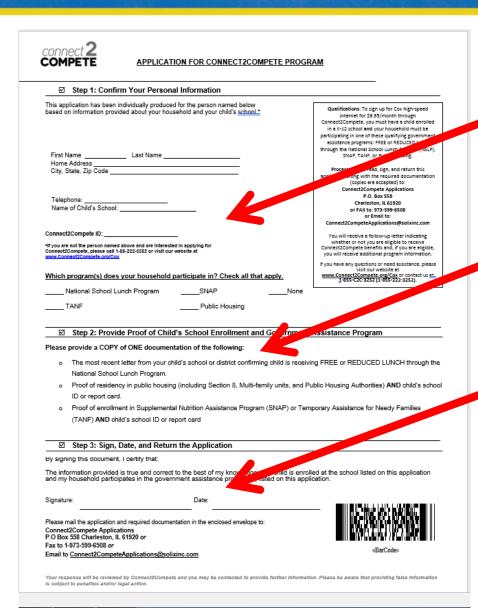


printer access



Connect2Compete Manual Application





- 1. Complete name, address, and name of school. Check which program your household participates in.
- 2. Provide a copy of one documentation of the following:
- Letter from school showing free/reduced lunch
- Proof of residency AND proof of school enrollment
- Proof of SNAP/TANF enrollment AND proof of school enrollment
- 3. Sign and date. Send all documents back to C2C via mail, email or fax.

C2C will review the application and notify family of their approval and C2C ID via mail. Family will then call Cox to order Internet.

How to Set Up Account with Cox



The following information will be required for the account set up with Cox:

Existing Cox customer (with cable and/or telephone service)

- Provide C2C ID
- Confirm that household does not have Cox Internet service in last 90 days and have no outstanding debt or equipment with Cox
- Confirm address for Internet installation
- Choose installation appointment time

New customer (with no existing service with Cox)

- Provide C2C ID
- Confirm full name for customer account
- Confirm address for Internet installation
- Provide social security number or 2 forms of valid ID for verification
- Have no outstanding debt or equipment with Cox on a previous account
- Customer will be asked to set a 4-digit pin number for account
- Choose installation appointment time

